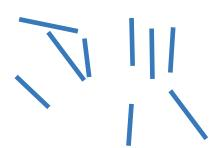



Date ____ Name ____

Circle the groups that have 10 things.





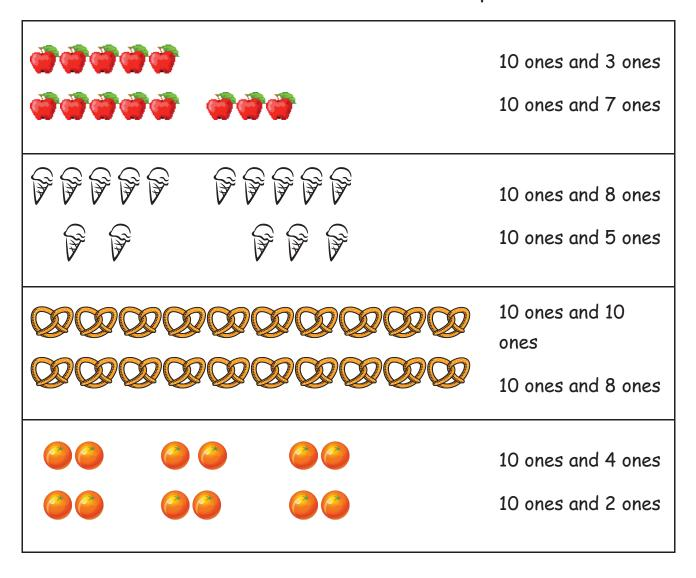


How many times did you count 10 things?



Name	Date		
	* * * * * * * * * * * * * * * * * * *	10 ones and 3 ones	

Circle the correct numbers that describe the pictures.

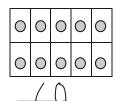


Name	Date		
Circle 10 ones.	Draw 10 ones and 6 ones.		
I have 10 ones and ones.	I have 10 ones and 6 ones.		



Name		
i vante		

Date ____

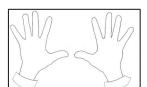




Count and write how many the Say Ten way.











10

10



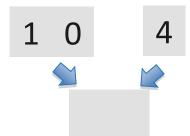




Name		Date		
Write and whisper the missing numbers. Count the Say Ten way from 11 to 20.				
<u>10</u> and <u>1</u>	<u>10</u> and <u>2</u>	<u>10</u> and	<u>10</u> and <u>4</u>	<u>10</u> and
<u>10</u> and <u>6</u>	and	and	and	<u>10</u> and <u>10</u>

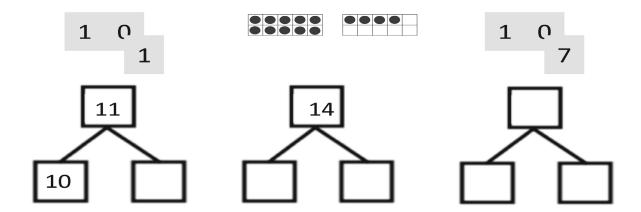


Name _			Date		
				Zero cards with a drawing in the after the 0 is hidden.	
Show the Circle t	•	n on the	e right	with a count of 10 ones and 4 ones.	



Vame	Date
------	------

Look at the Hide Zero cards or the 5-group cards. Use your cards to show the number. Write the number as a number bond.

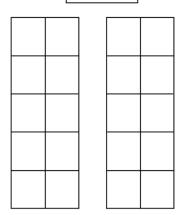


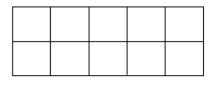
Name		Do	te
Use your materials to show the number Use your 5-groups way of drawing.	as 10 or	nes ai	nd some more ones.
	1	6	
Use your cubes to show the number. The match the number.	nen, colo	or in t	the squares below to
	1	2	

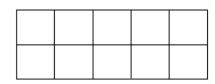
Name	Date
Nume	Dute

Show the number by filling in the 10-frames with circles.









Draw circles to show the number. Circle 10 ones.

18

14



Name	Date
Use your red crayon and yellow crayon to d	draw the beads from your
Rekenrek in two lines.	

How many beads did you draw?

Trace your hands. Draw your fingernails. How many fingernails do you have on your two hands?



Name	Date
Start at the bottom. Draw lines to put th Then, write the numbers in the tower. Sa and the Say Ten way as you work.	
12 •	20
19 •	18
16 •	15
14 •	13
	11
17 •	10



Name	Date	

Write the missing numbers, counting down.

14.	13.	12.	11.	
± 1,	10,	± L ,	 ,	



	Date					Name _
			any.	e how m	nd write	Count a
			7			
		_	7	\ \ \ \ \ \ \ \ \ \ \ \ \ \ \ \ \ \ \	XI	\sim
· · · · · · · · · · · · · · · · · · ·	unt the shaded block or of shaded blocks o	-		•		
· · · · · · · · · · · · · · · · · · ·		-	olocks b	tets of b	the 3 s	Look at


Early finishers: Which was easier to count, stars or blocks? Why?



Name	Date
Nume	Dute

Count the stars. Write the number in the box.

Whisper count and draw in more dots to match the number.



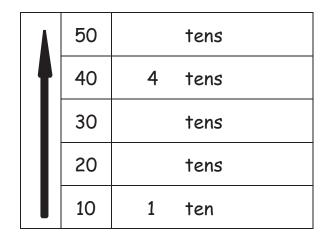
Name	Date
------	------

Count up and down by 10. Write the numbers.

10
40

Count down and up by 10 the Say Ten way.

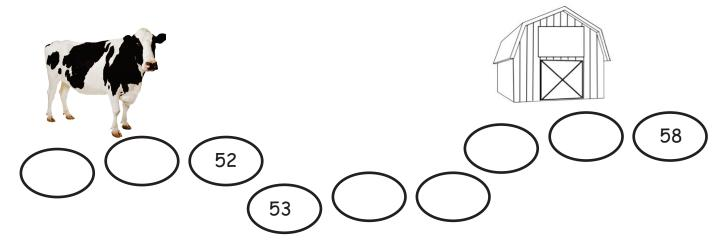
	100	1	0	tens
	90			tens
	80			tens
	70	7	•	tens
\	60			tens



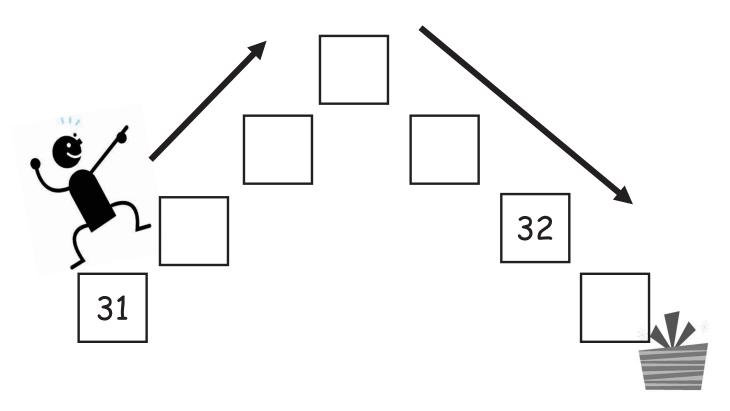


Name	Date	

Help the cow get to the barn by counting by 1s.



Help the boy get to his present. Count up by 1s. When you get to the top, count down by 1s.



Name	Date	
	·	

Touch and count carefully. Cross out the mistake, and write the correct number.

Example:

000						
20	21	22	23	24	25	29


000						
30	31	32	33	43	35	36

25	26	27	28	29	29	31

34	35	36	37	38	39	44

Name	Date

Touch and whisper count the circles by 1s to 100. Say the last number in each row loudly, and color the circle purple. Do your best. Your teacher may call time before you are finished.





N	lame	Date	
tŀ	show the number on your Rekenrek with he number that tells how many objects ou see. Write the teen number in the	there are. Circle t	
	00000000000000000000000000000000000000		



The first number is the whole. Circle its parts.

		\bigcap	
5	1	(2)	(3)

12	10	6	2	

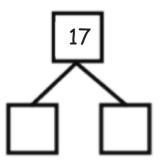
14 4 2 10

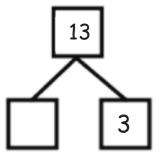
			_	
18	1	10	8	

10	10	1	0	

20	10	2	10	

Complete the number sentences and number bonds. Use your materials to help you.





Name	Name							Date		
							1	is	more (less)	than 4
			is	more less	than		_			
			is	more less	than					



than

more

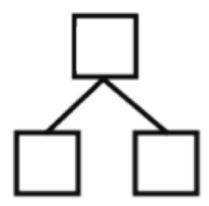
less

is

	_
Name	Date
i vante	Duie

There are 12 balls. Draw and show the balls as 10 ones and some ones.

Write a number bond to match your picture.



Write an addition sentence to match your number bond.
